# THE THREE LITTLE PIGS

## **ACTIVITIES**

# **Exemplar**

#### REMEMBERING - What are the facts

1. Make a list (or draw pictures with labels) of the characters in the story. Write down words from the story that tell you something about them.

#### **UNDERSTANDING - Show that you understand the story**

- 2. Explain how the wolf managed to destroy the houses of the 1st and 2nd pigs.
- 3. Draw a map of the settings showing where the action happened. Use labels.

#### APPLYING - Using what you know from the story

- 4. Make a poster warning other pigs about the wolves in this forest. Remember a poster should have an eye-catching title, information, and drawings.
- 5. Write a short poem or rap song about being hassled by the wolf.

#### ANALYSING - Breaking down the story to show how it works

You are looking through a window at the most important event in this story. Draw what you see. Explain what is happening. Give a reason why you think this is the most important event.

7. Make a **STORY WEB** showing all the following: CHARACTERS, SETTING, PROBLEM, FEELINGS, ACTION, OUTCOME

#### **CREATING - Coming up with new ideas**

8. Design a gadget for the pigs so that the wolf will not be able to find them. Label your drawings or write descriptions to explain your interesting ideas.

#### **EVALUATING** - Sorting out the good from the bad

9. Make a list of the good things (Yellow Hat thinking) and the bad things (Black Hat thinking) about building a house with bricks.


Yellow Hat Thinking (Good)	Black Hat Thinking (Bad)


10. Give this story a rating out of 10 depending on how much you enjoyed it. Write down a reason for giving the rating you did.

10	5	1
This was a great story	This story was OK	I didn't like this story

# THE THREE LITTLE PIGS


## REMEMBERING - What are the facts





# UNDERSTANDING - Show that you understand the story

- 2. The wolf destroyed the first two pigs' houses by blowing them over with his breath. He must have had very strong lungs and the houses were not very well built.
- 3. Map of the settings



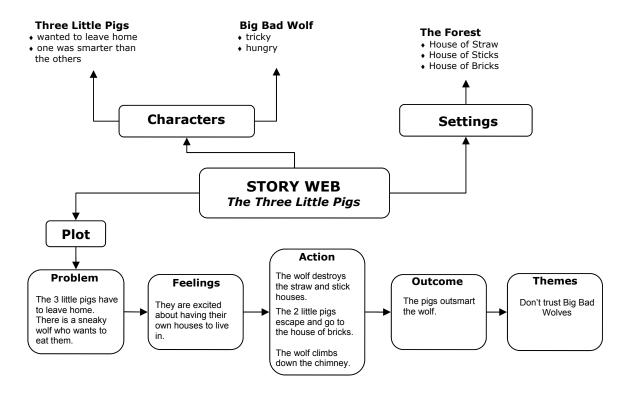
## APPLYING - Using what you know from the story

4. Poster warning other pigs about the wolves in this forest



# ANALYSING - Breaking down the story to show how it works

7. Story Web for The Three Little Pigs



# CREATING - Coming up with new ideas

## 8. A gadget for the pigs so that the Big Bad Wolf cannot find them



# EVALUATING - Sorting out the good from the bad

# 9. Building a house with bricks

Yellow Hat Thinking (Good)	Black Hat Thinking (Bad)
1 Wolves can't blow down brick houses.	1. It takes a lot of skill to stack the bricks properly.
<ul><li>2. Brick houses are much warmer than houses made of hay and straw.</li><li>3. The rain doesn't get in.</li></ul>	<ul><li>2. You have to buy or make bricks - you can find sticks lying around in the forest.</li><li>3. Brick houses are not very good in earthquakes.</li></ul>

#### 10. My Rating

I would give this story 7 out of 10. It was good that the Big Bad Wolf got what was coming to him and the 3 Little Pigs can now live happily ever after, but I didn't think it was very nice the way they boiled him in the pot of boiling water. That was a bit gruesome.